Country-by-country analysis CYPRUS

Annex VII to the 2nd Report on the application of the Insurance Distribution Directive (IDD)

Consumer Protection Department EIOPA REGULAR USE EIOPA-BoS-23-480 29 November 2023



COUNTRY-BY-COUNTRY ANALYSIS – Annex VII to the 2nd Report on the application of the IDD EIOPA CONFIDENTIAL USE EIOPA-BoS-23-480

Note:

Powers of national competent authorities (NCAs):

In February 2023, EIOPA launched an online survey addressed to NCAs to gather input as to whether they are sufficiently empowered to carry out their tasks. The following information is based on the responses from 30 NCAs¹ to this survey.

Changes in the EU insurance distribution market:

In February 2023, EIOPA launched a survey addressed to NCAs to gather information on the insurance intermediaries' market structure and patterns of cross-border activities. The following information is based on the responses from 30 NCAs² to this survey.

The figures should be interpreted with some caution as there are differences as to how intermediaries are registered in their home Member State, in the national categories of insurance intermediaries and in the approaches by NCAs to collect data.

¹ AT (BMAW and FMA), BE, BG, CY, CZ, DK, EE, ES, FI, FR, GR (UHC and BOG), HR, HU, IE, IT, LI, LT, LU, LV, MT, NL, NO, PL, PT, RO, SE, SI, SK

² AT (BMAW and FMA), BE, BG, CY, CZ, DK, EE, ES, FI, FR, GR (UHC and BOG), HR, HU, IE, IT, LI, LT, LU, LV, MT, NL, NO, PL, PT, RO, SE, SI, SK

CYPRUS

Information on the insurance intermediaries' market structure and patterns of cross-border activity

General data of the national market (2022):

	Amounts	Share total EEA
Population (in 1000) ³	904.705	0.2%
(Re)insurance GWP (in million)⁴	1,217.479	0.09%
Number of (re)insurance undertakings ⁵	29	1.7%
Number of registered insurance intermediaries	2322	0.3%

National competent authority:

Insurance Companies Control Service

³ Based on eurostat data for 1 January 2022:

https://ec.europa.eu/eurostat/databrowser/view/tps00001/default/table?lang=en

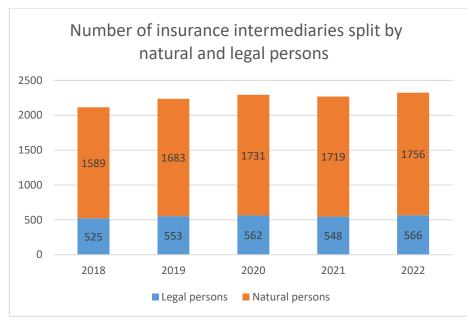
https://www.eiopa.eu/publications/european-insurance-overview-report-2023 en

⁵ Number of (re)insurance undertakings (year-end 2022) includes the domestically registered undertakings. Based on SII information:

https://register.eiopa.europa.eu/layouts/15/download.aspx?SourceUrl=https://register.eiopa.europa.eu/Publications/Insurance%20 Statistics/SQ_Premiums_Claims_Expenses.xlsx

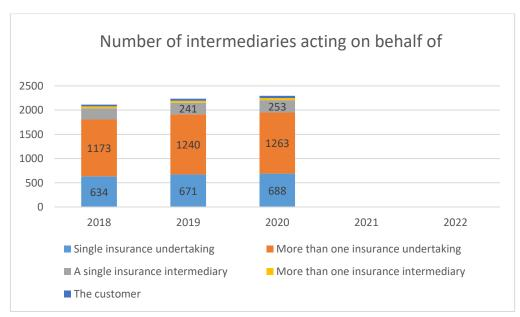
⁴ "(Re)insurance GWP includes life and non-life premiums generated by domestically registered undertakings year-end 2022 based on annually reported SII information:

COUNTRY-BY-COUNTRY ANALYSIS – Annex VII to the 2nd Report on the application of the IDD EIOPA CONFIDENTIAL USE EIOPA-BoS-23-480



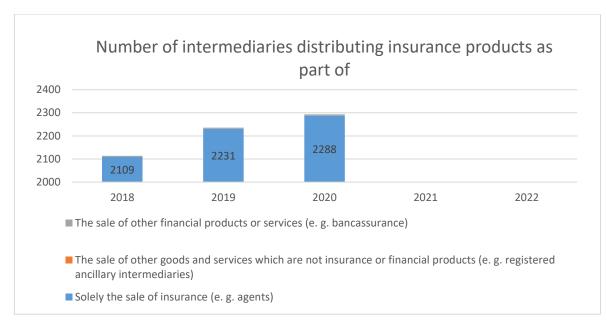
Registered insurance intermediaries split by natural and legal persons:

Please note that currently our on-line intermediaries registration system is undergoing major upgrade. Our objective is that the system will automotically update on a daily basis the number of insurance intermediaries.



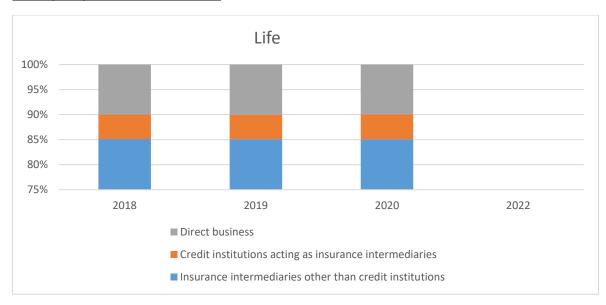
<u>Registered insurance intermediaries split by categories based on the activities of insurance intermediaries:</u>

Online registration system:

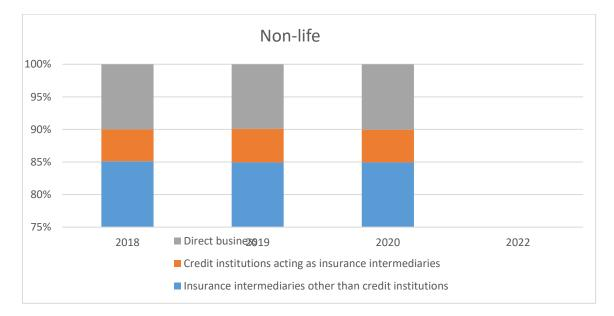


<u>Registered insurance intermediaries split by categories based on the basis in which they sell</u> <u>insurance products:</u>

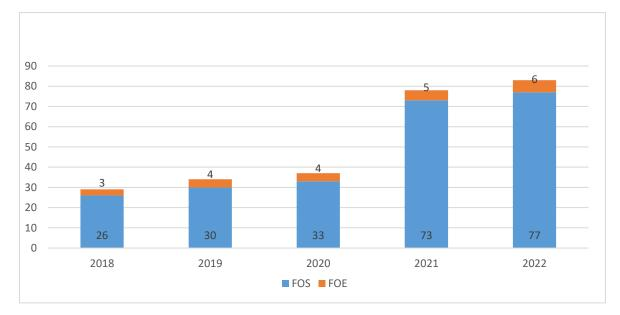
GWP split by distribution channels:



COUNTRY-BY-COUNTRY ANALYSIS – Annex VII to the 2nd Report on the application of the IDD EIOPA CONFIDENTIAL USE EIOPA-BoS-23-480



<u>Number of domestic insurance intermediaries with a passport to carry out insurance distribution</u> <u>activities under freedom to provide services (FOS) or under freedom of establishment (FOE)</u>



Number of insurance intermediaries with a passport to carry out insurance distribution activities under FOS or under FOE at the reference date 31.12.2022 split by host Member State:⁶

	1. FOS	2. FOE	3. TOTAL
Austria	20	0	20

⁶ The row "Total EEA" and the column "3. TOTAL" count the same insurance intermediary only once where the insurance intermediary operates both under FoS and FoE or in several Member States at the same time.

Belgium	33	0	33
Bulgaria	18	0	18
Cyprus	0	0	0
Croatia	15	0	15
Czech Republic	19	0	19
Denmark	21	1	22
Estonia	16	0	16
Finland	18	0	18
France	34	1	35
Germany	31	0	31
Greece	60	3	63
Hungary	19	0	19
Iceland	10	0	10
Ireland	24	0	24
Italy	30	0	30
Latvia	15	0	15
Liechtenstein	10	0	10
Lithuania	16	0	16
Luxembourg	26	0	26
Malta	33	0	33
Netherlands	25	0	25
Norway	17	0	17
Poland	19	0	19
Portugal	21	3	24
Romania	20	0	20
Slovakia	19	0	19
Slovenia	17	0	17
Spain	31	2	33
Sweden	27	1	28
Total EEA	664	11	675

Comments provided by the NCA on the figures included in the table above:

There is an upward trend on the number of FOS compared to previous years.

General qualitative description of the "patterns of cross-border activity":

The cross border activity from our Member State has an increasing trend.

Information on the powers of the NCA

New statutory powers to implement the IDD received since 2022

Issuance of Orders to be able to impose monetary fines in case of non-compliance with CPD hours required according to the local legislation.