# **Country-by-country analysis CZECHIA**

Annex VII to the 2nd Report on the application of the Insurance Distribution Directive (IDD)

Consumer Protection Department EIOPA REGULAR USE EIOPA-BoS-23-480 29 November 2023



COUNTRY-BY-COUNTRY ANALYSIS — Annex VII to the 2nd Report on the application of the IDD EIOPA CONFIDENTIAL USE EIOPA-BoS-23-480

#### Note:

#### Powers of national competent authorities (NCAs):

In February 2023, EIOPA launched an online survey addressed to NCAs to gather input as to whether they are sufficiently empowered to carry out their tasks. The following information is based on the responses from 30 NCAs¹ to this survey.

#### Changes in the EU insurance distribution market:

In February 2023, EIOPA launched a survey addressed to NCAs to gather information on the insurance intermediaries' market structure and patterns of cross-border activities. The following information is based on the responses from 30 NCAs<sup>2</sup> to this survey.

The figures should be interpreted with some caution as there are differences as to how intermediaries are registered in their home Member State, in the national categories of insurance intermediaries and in the approaches by NCAs to collect data.

<sup>&</sup>lt;sup>1</sup> AT (BMAW and FMA), BE, BG, CY, CZ, DK, EE, ES, FI, FR, GR (UHC and BOG), HR, HU, IE, IT, LI, LT, LU, LV, MT, NL, NO, PL, PT, RO, SE, SI, SK

<sup>&</sup>lt;sup>2</sup> AT (BMAW and FMA), BE, BG, CY, CZ, DK, EE, ES, FI, FR, GR (UHC and BOG), HR, HU, IE, IT, LI, LT, LU, LV, MT, NL, NO, PL, PT, RO, SE, SI, SK

# **CZECHIA**

# Information on the insurance intermediaries' market structure and patterns of cross-border activity

General data of the national market (2022):

	Amounts	Share total EEA
Population (in 1000) <sup>3</sup>	10,517	2.3%
(Re)insurance GWP (in million) <sup>4</sup>	8,386.338	0.6%
Number of (re)insurance undertakings <sup>5</sup>	22	1.3%
Number of registered insurance intermediaries	32448	3.7%

#### National competent authority:

Czech National Bank

https://ec.europa.eu/eurostat/databrowser/view/tps00001/default/table?lang=en

https://www.eiopa.europa.eu/publications/european-insurance-overview-report-2023 en

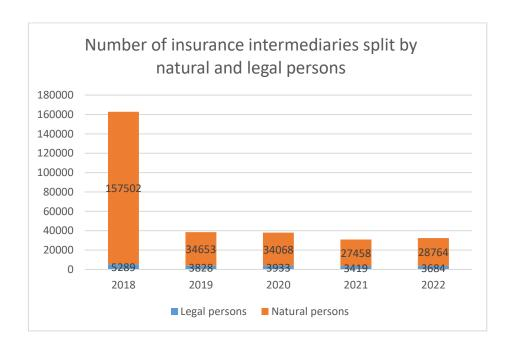
https://register.eiopa.europa.eu/ layouts/15/download.aspx?SourceUrl=https://register.eiopa.europa.eu/Publications/Insurance%20
Statistics/SQ Premiums Claims Expenses.xlsx

<sup>&</sup>lt;sup>3</sup> Based on eurostat data for 1 January 2022:

<sup>&</sup>lt;sup>4</sup> "(Re)insurance GWP includes life and non-life premiums generated by domestically registered undertakings year-end 2022 based on annually reported SII information:

<sup>&</sup>lt;sup>5</sup> Number of (re)insurance undertakings (year-end 2022) includes the domestically registered undertakings. Based on SII information:

#### Registered insurance intermediaries split by natural and legal persons:



#### <u>Comments provided by the NCA on the figures included in the chart above:</u>

The number of registered insurance intermediaries sharply decreased in 2019 as a result of changes in our registration system (yearly re-registration fees and simplified removal procedures), enabling us to delete inactive intermediaries efficiently.

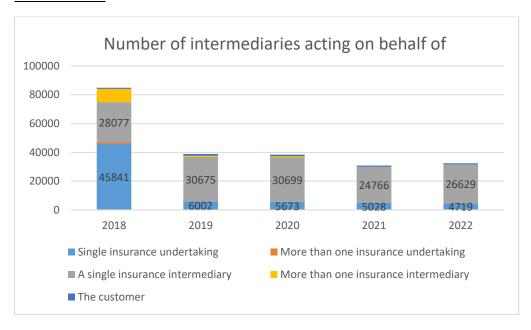
Please note that none of our data on insurance intermediaries takes account of policy-holders that act as sellers/service providers and provide an insurance cover to their customers under group insurance contracts. Under Czech law, this activity does not require registration.

#### Online registration system:

Independent intermediaries can opt to be registered using an online registration tool called "REGIS". Via REGIS, they can access an online registration form, fill out all the requested information and submit all required documents so that their application can be reviewed by the competent department and (dis)approved. Contrastingly, tied agents and ancillary insurance intermediaries must be registered using the REGIS online registration tool. Unlike independent intermediaries, tied agents and ancillary insurance intermediaries do not submit the registration form themselves - instead, the principal (insurance undertaking/independent intermediary/intermediary from another MS) submits it on their behalf. The registration is done automatically without any formal review of the application; it is the responsibility of the principal

to ensure that its tied agents and ancillary insurance intermediaries meet all the legal requirements for registration. The information on the number of registered insurance, reinsurance and ancillary insurance intermediaries is updated once a day.

Registered insurance intermediaries split by categories based on the activities of insurance intermediaries:

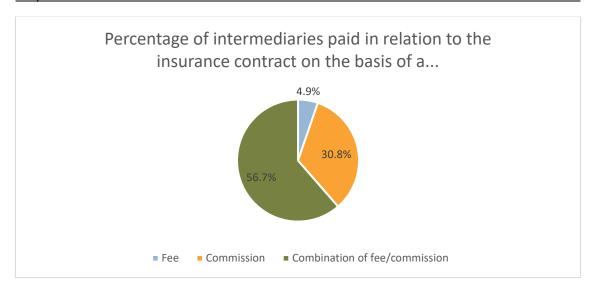


#### Comments provided by the NCA on the figures included in the chart above:

The total numbers of registered intermediaries provided in this question do not equal the totals provided on page 50 because the applicable domestic legislation currently permits (or used to permit at some point during the applicable time period) insurance intermediaries to combine certain roles and to act on behalf of multiple entities under certain conditions.

For instance, it is not uncommon for registered ancillary insurance intermediaries to simultaneously represent insurance undertakings and insurance intermediaries. Similarly, "independent intermediaries" are allowed to offer services to customers both as brokers (in which case they are paid by the customer and are barred from accepting payments from the insurance undertaking) and as agents (in which case they receive a commission from the insurance undertaking). Certain insurance intermediaries are thus included more than once (e.g with regards to the category insurance intermediaries acting on behalf of more than one insurance undertaking, insurance intermediaries acting on behalf of the customer), thereby increasing The total number of registered iintermediaries in this chart.

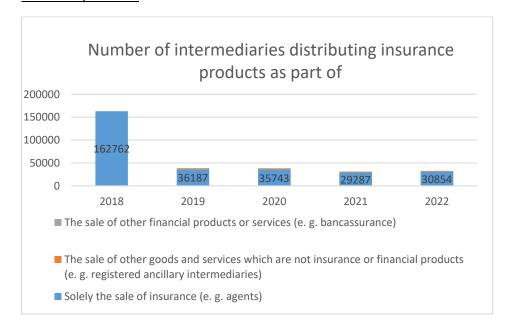
#### Way of remuneration of insurance iintermediaries in relation to the insurance contract in 2022:



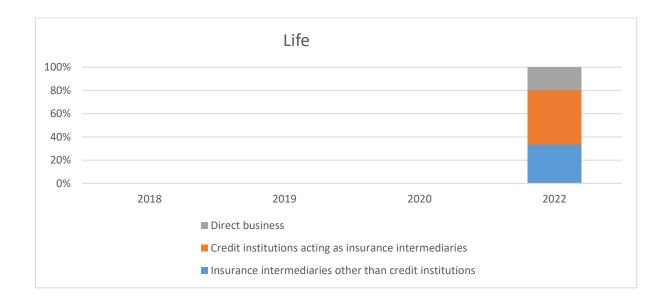
#### Comments provided by the NCA on the figures above :

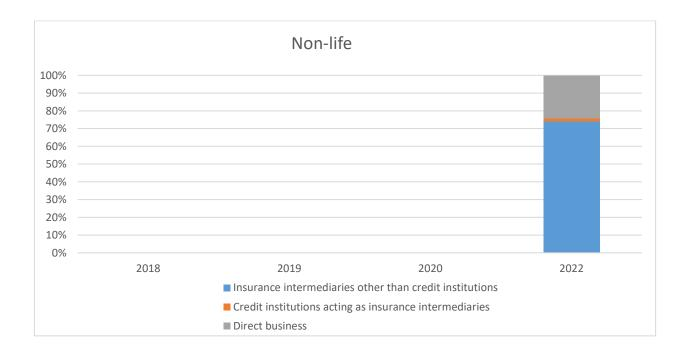
The sum of above percentages is not 100 % due to 63 insurance intermediaries (whose share of the entire market is 7,66 %) that did not yet submit their annual statement. The numbers reflect only independent intermediaries. The inclusion of tied agents, which are mostly natural persons and are overwhelmingly paid on the basis of commission, would skew the numbers (intermediairies distributing on the basis of commission would amont to 98,25 %)

Registered insurance intermediaries split by categories based on the basis in which they sell insurance products:



#### GWP split by distribution channels:





#### Comments provided by the NCA on the figures included in the charts above

Amounts above are denominated in EUR (converted from CZK based on the ECB CZK/EUR average exchange rate for 2022). Based on national reporting including insurance undertakings licensed in CZ by CNB (w/o FOE and FOS) and Intermediaries reporting. Split for life/non-life based on intermediaries reporting. GWP is reported only on new contracts (w/o renewals).

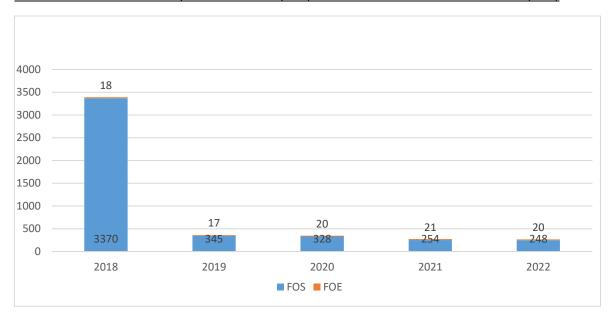
<u>Proportion of online intermediation/sales (e.g. directly via websites, mobile applications, e-mails)</u> in terms of the total volume of gross written premiums:

25 545 673 - sales through insurance undertakings' websites

#### Comments provided by the NCA on the data above:

Amount above is denominated in EUR (converted from CZK based on the ECB CZK/EUR average exchange rate for 2022). Based on national reporting including insurance undertakings licensed in CZ by CNB (w/o FOE and FOS). GWP is reported only on new contracts (w/o renewals).

<u>Number of domestic insurance intermediaries with a passport to carry out insurance distribution</u> activities under freedom to provide services (FOS) or under freedom of establishment (FOE)



Number of insurance intermediaries with a passport to carry out insurance distribution activities under FOS or under FOE at the reference date 31.12.2022 split by host Member State:

	1. FOS	2. FOE	3. TOTAL
Austria	115	0	115
Belgium	72	0	72
Bulgaria	34	1	34
Cyprus	66	1	66
Croatia	20	0	20
Czech Republic	0	0	0
Denmark	68	0	68
Estonia	65	0	65
Finland	66	0	66
France	77	0	77
Germany	112	0	112
Greece	67	0	67
Hungary	101	1	102
Iceland	55	0	55
Ireland	72	0	72
Italy	<i>73</i>	1	73
Latvia	66	0	66
Liechtenstein	<i>57</i>	0	<i>57</i>
Lithuania	69	0	69
Luxembourg	68	0	68
Malta	64	0	64
Netherlands	71	0	71
Norway	62	0	62
Poland	125	1	125
Portugal	67	0	67
Romania	33	2	34
Slovakia	239	16	247
Slovenia	70	0	70
Spain	70	1	70
Sweden	69	0	69
Total EEA	2193	24	2203

#### Comments provided by the NCA on the figures included in the table above:

In total, 10 insurance intermediaries have a FOS passport to carry out insurance mediation in all EEA states listed in table above.

<sup>&</sup>lt;sup>6</sup> The row "Total EEA" and the column "3. TOTAL" count the same insurance intermediary only once where the insurance intermediary operates both under FoS and FoE or in several Member States at the same time.

COUNTRY-BY-COUNTRY ANALYSIS — Annex VII to the 2nd Report on the application of the IDD EIOPA CONFIDENTIAL USE EIOPA-BoS-23-480

### General qualitative description of the "patterns of cross-border activity":

Most cross-border activities occur in Slovakia: 94% of Czech insurance intermediaries with a FOS passport are passported into Slovakia. This close connection to Slovakia is largely due to historical bonds and virtually non-existent language barrier.

COUNTRY-BY-COUNTRY ANALYSIS – Annex VII to the 2nd Report on the application of the IDD EIOPA CONFIDENTIAL USE EIOPA-BoS-23-480

# Information on the powers of the NCA

## New statutory powers to implement the IDD received since 2022

The Czech National Bank has received no additional statutory powers related to implementation of the IDD since 2022.